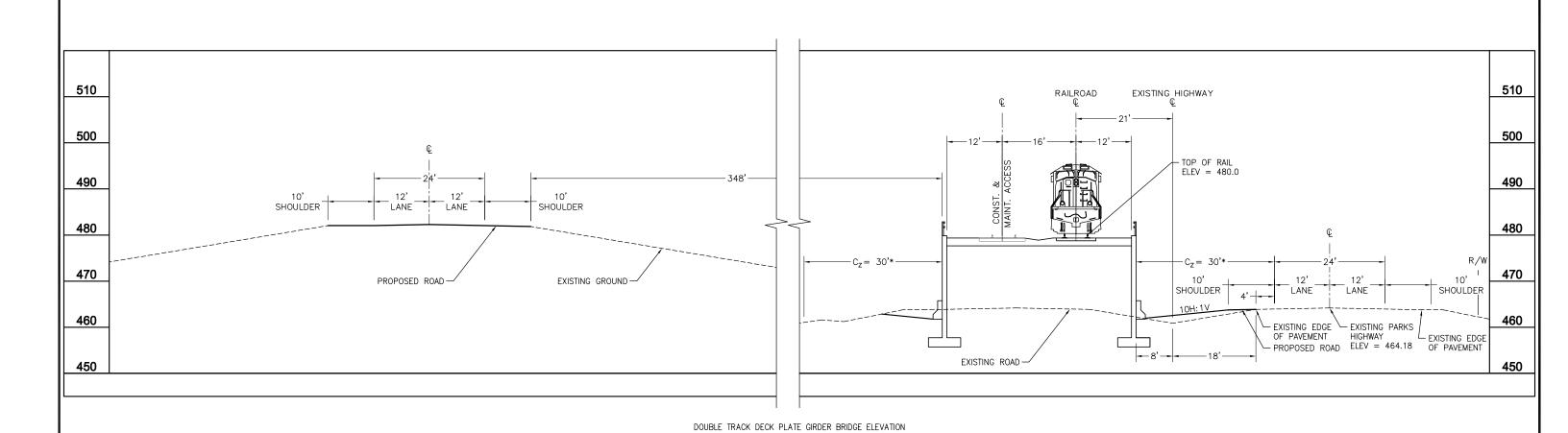
Appendix C





P.O.BOX 107500, ANCHORAGE, ALASKA 99510-7500 (907) 265-2456

FAIRBANKS - NORTH POLE REALIGNMENT PHASE III - TECHNICAL ANALYSIS

APPENDIX C-1 PARKS HIGHWAY ALTERNATE STA. 170+00 SECTION

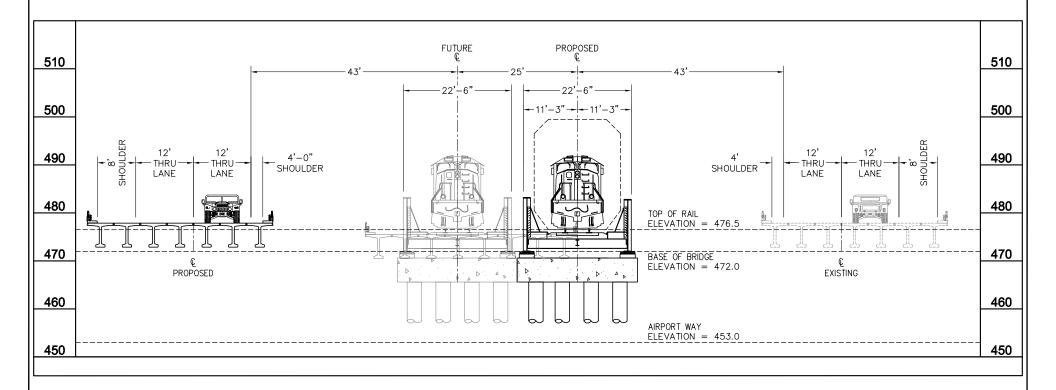
 DESIGNED BY:
 SCALE: AS NOTED
 AFE NO:

 DRAWN BY:
 ACAD FILE: STA 170+00 S7.dwg

 PAGE NO.
 PAGE NO.

 APPROVED BY:
 DATE: 01-26-2007





PARKS HIGHWAY ALTERNATE STA. 183+50, SECTION AT GEIST ROAD





ALASKA RAILROAD CORPORATION

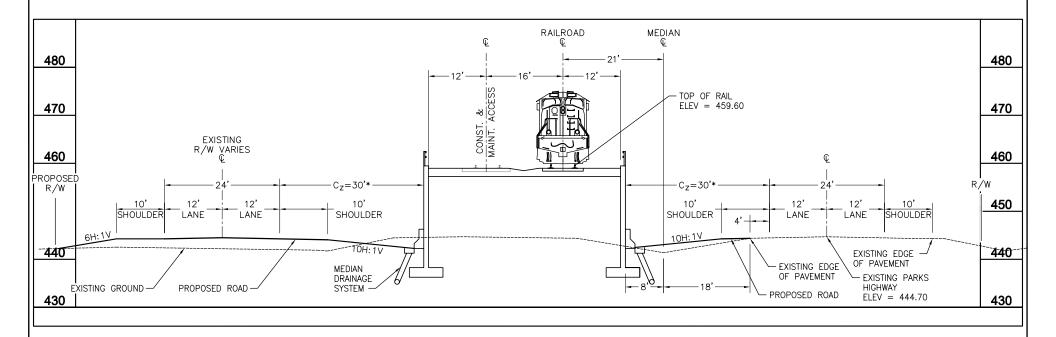
OFFICE OF THE CHIEF ENGINEER

P.O.BOX 107500, ANCHORAGE, ALASKA 99510-7500 (907) 265-2456

FÄIRBANKS - NORTH POLE REALIGNMENT PHASE III - TECHNICAL ANALYSIS

APPENDIX C-2
PARKS HIGHWAY ALTERNATE
STA. 183+50, SECTION AT GEIST ROAD

DES	GNED BY:		AFE NO.:
1 22		SCALE: AS NOTED	ACAD FILE: STA 183+50 B5.dwg
DRA	WN BY:		PAGE NO.
CHE	CKED BY:	DATE: 01-26-2007	
APP	ROVED BY:	DATE: 01 20 2007	<u>C-2</u> _{OF} <u>P2</u>



PARKS HIGHWAY ALTERNATE SECTION AT STATION 392+28

* CLEAR ZONE





ALASKA RAILROAD CORPORATION

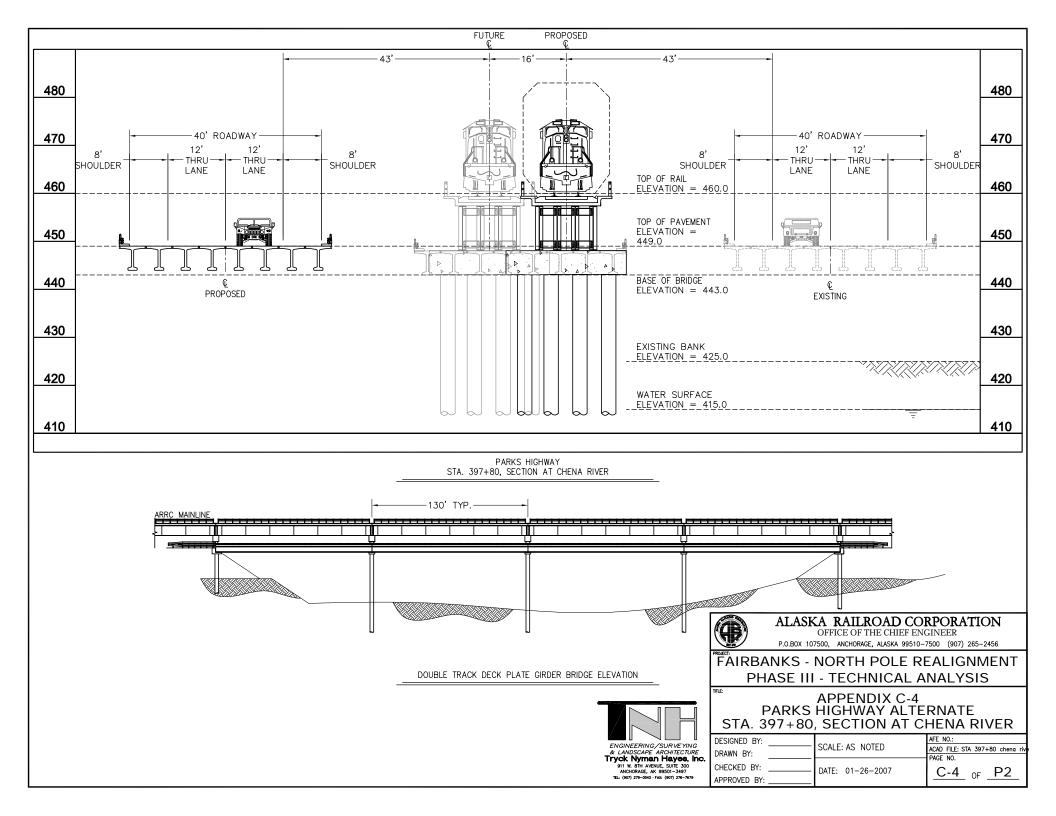
OFFICE OF THE CHIEF ENGINEER

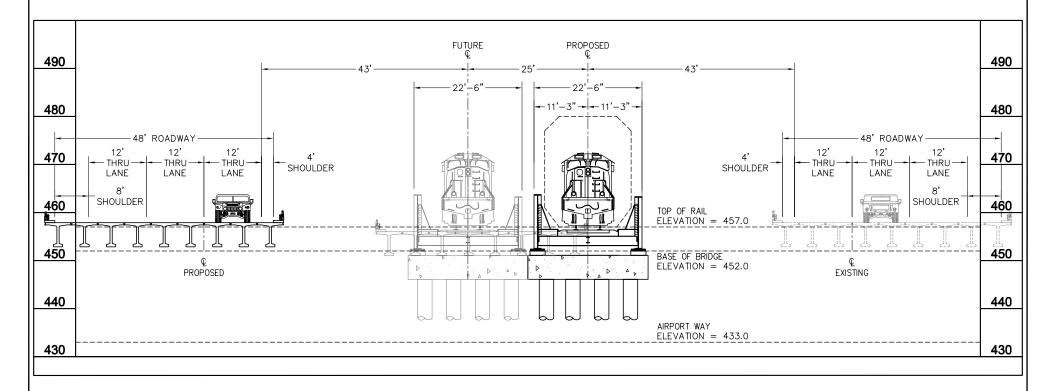
P.O.BOX 107500, ANCHORAGE, ALASKA 99510-7500 (907) 265-2456

FÄIRBANKS - NORTH POLE REALIGNMENT PHASE III - TECHNICAL ANALYSIS

APPENDIX C-3
PARKS HIGHWAY ALTERNATE
SECTION AT STATION 392+28

DESIGNED BY:		AFE NO.:
DRAWN BY:	 SCALE: AS NOTED	ACAD FILE: STA 392+28 S8.dwg
DRAWN BI:		PAGE NO.
CHECKED BY:	 DATE: 01-26-2007	C-3 _{0F} P2
APPROVED BY:		C-3 0 1 Z





PARKS HIGHWAY ALTERNATE STA. 420+00, SECTION AT AIRPORT WAY





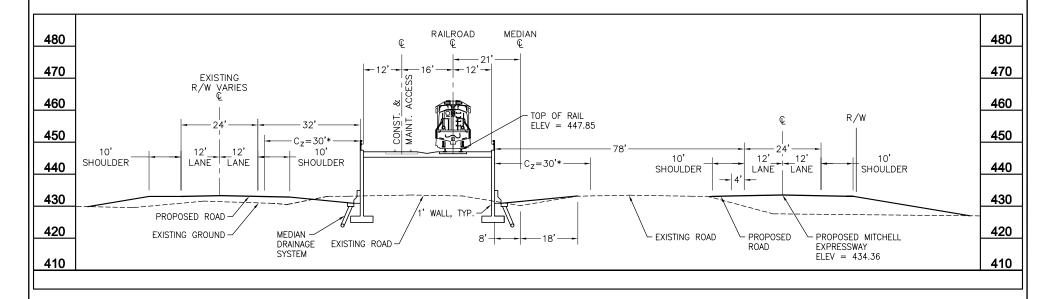
ALASKA RAILROAD CORPORATION OFFICE OF THE CHIEF ENGINEER

P.O.BOX 107500, ANCHORAGE, ALASKA 99510-7500 (907) 265-2456

FAIRBANKS - NORTH POLE REALIGNMENT PHASE III - TECHNICAL ANALYSIS

APPENDIX C-5 PARKS HIGHWAY ALTERNATE STA. 420+00, SECTION AT AIRPORT WAY

DESIGNED BY: DRAWN BY:	SCALE: AS NOTED	AFE NO.: ACAD FILE: STA 420+00 B7.dwg PAGE NO.
CHECKED BY:	DATE: 01-26-2007	C-5 OF P2



PARKS HIGHWAY ALTERNATE SECTION AT STATION 440+00





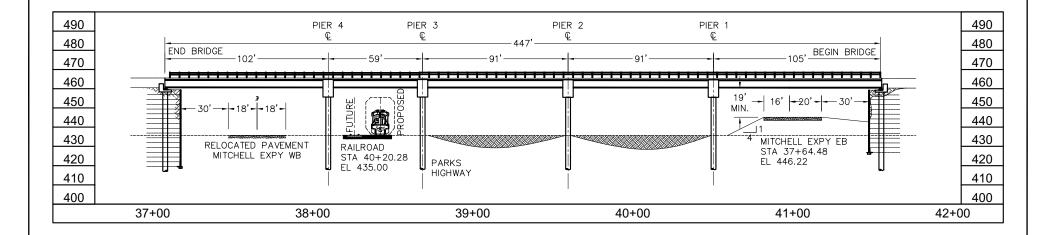
ALASKA RAILROAD CORPORATION OFFICE OF THE CHIEF ENGINEER

P.O.BOX 107500, ANCHORAGE, ALASKA 99510-7500 (907) 265-2456

FAIRBANKS - NORTH POLE REALIGNMENT PHASE III - TECHNICAL ANALYSIS

APPENDIX C-6 PARKS HIGHWAY ALTERNATE SECTION AT STATION 440+00

0_011011711 017111011 110100			
DESIGNED BY:		AFE NO.:	
DD AWAL DV	SCALE: AS NOTED	ACAD FILE: STA 460+00 S9.dwg	
DRAWN BY:		PAGE NO.	
CHECKED BY:	DATE: 01-26-2007		
APPROVED BY:	DAIL. 01 20-2007	<u>C-6</u> _{0F} <u>P2</u>	



STA. 472+48, SECT. AT UNIVERSITY AVE.





ALASKA RAILROAD CORPORATION

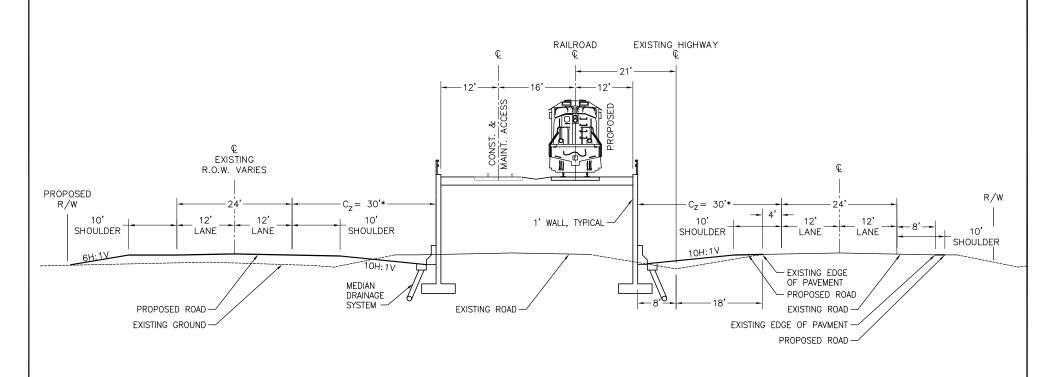
OFFICE OF THE CHIEF ENGINEER

P.O.BOX 107500, ANCHORAGE, ALASKA 99510-7500 (907) 265-2456

FÄIRBANKS - NORTH POLE REALIGNMENT PHASE III - TECHNICAL ANALYSIS

APPENDIX C-7
PARKS HIGHWAY ALTERNATE
STA. 472+48, SECT. AT UNIVERSITY AVE.

DESIGNED BY:	SCALE: AS NOTED	AFE NO.: ACAD FILE: UNIVERSITY B8.dwg PAGE NO.
CHECKED BY:	DATE: 01-26-2007	C-7 OF P2



PARKS HIGHWAY ALTERNATE DOUBLE TRACK RETAINING WALL





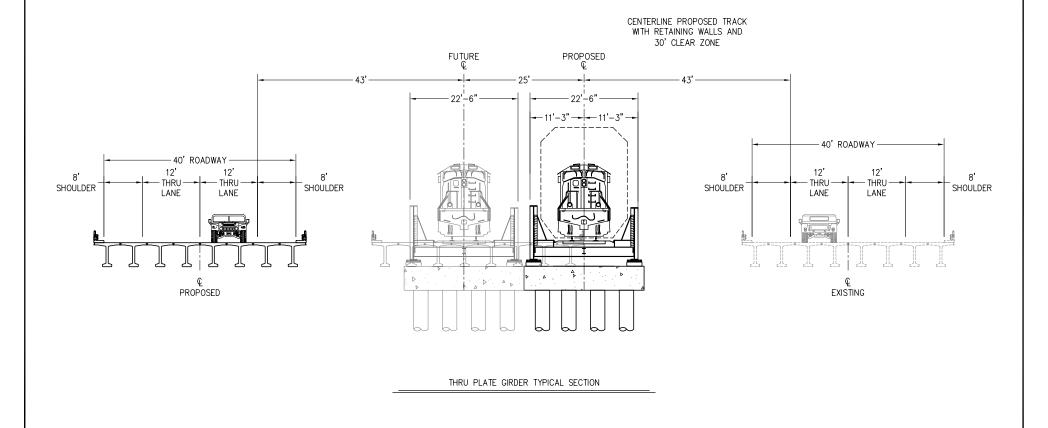
ALASKA RAILROAD CORPORATION

P.O.BOX 107500, ANCHORAGE, ALASKA 99510-7500 (907) 265-2456

FAIRBANKS - NORTH POLE REALIGNMENT PHASE III - TECHNICAL ANALYSIS

APPENDIX C-8 PARKS HIGHWAY ALTERNATE PREFERED SECTION

DESIGNED BY: DRAWN BY:	SCALE: AS NOTED	AFE NO.: ACAD FILE: Frbks Sec-S1-S6.dwg PAGE NO.
CHECKED BY:	DATE: 01-26-2007	C-8 OF P2







ALASKA RAILROAD CORPORATION

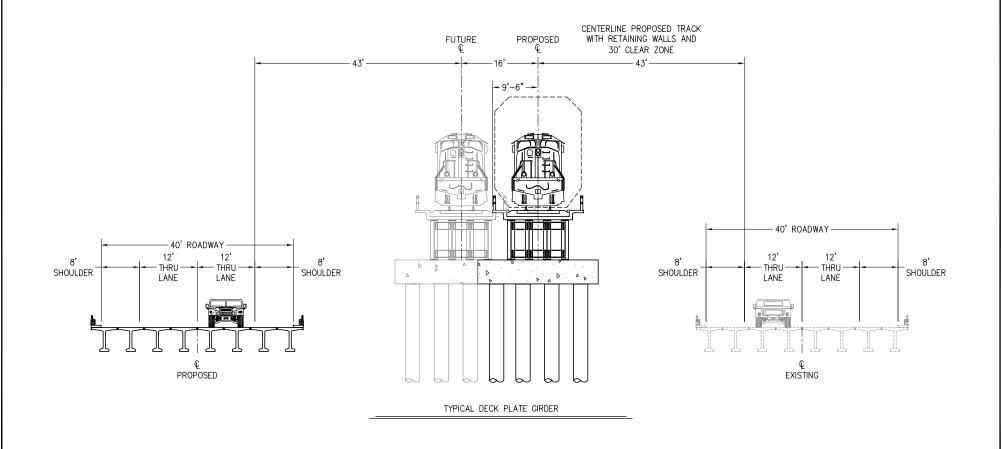
OFFICE OF THE CHIEF ENGINEER

P.O.BOX 107500, ANCHORAGE, ALASKA 99510-7500 (907) 265-2456

FÄIRBANKS - NORTH POLE REALIGNMENT PHASE III - TECHNICAL ANALYSIS

* APPENDIX C-9
PARKS HIGHWAY ALTERNATE
THRU PLATE GIRDER TYPICAL SECTION

DESIGNED BY:		AFE NO.:
DRAWN BY:	SCALE: AS NOTED	ACAD FILE: TYP BRIDGE B1-B2.dw
DRAWN B1:		PAGE NO.
CHECKED BY:	DATE: 01-26-2007	C0 D2
APPROVED BY:	5.1121 01 20 2001	





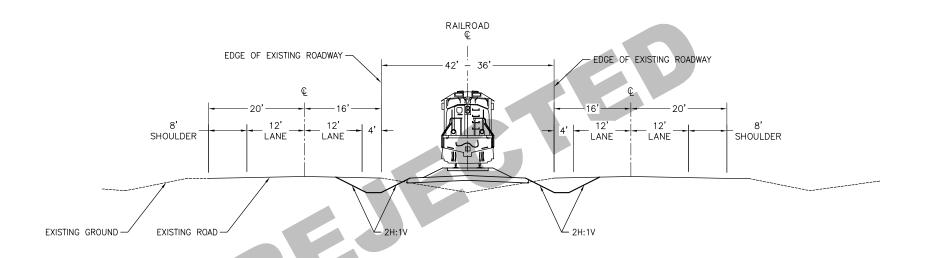


P.O.BOX 107500, ANCHORAGE, ALASKA 99510-7500 (907) 265-2456

FAIRBANKS - NORTH POLE REALIGNMENT PHASE III - TECHNICAL ANALYSIS

APPENDIX C-10 PARKS HIGHWAY ALTERNATE TYPICAL DECK PLATE GIRDER

DESIGNED BY:		AFE NO.:
DRAWN BY:	SCALE: AS NOTED	ACAD FILE: TYP BRIDGE B1-B2.dw
DRAWN DI:		PAGE NO.
CHECKED BY:	DATE: 01-26-2007	C10 oF P2
APPROVED BY:		CTO 0 TZ



PARKS HIGHWAY ALTERNATE SINGLE TRACK GRADING IN EXISTING MEDIAN



Tryck Nyman Hayes, Inc. 911 W. 8TH AVENUE, SUITE 300 ANCHORAGE, AK 99501-34



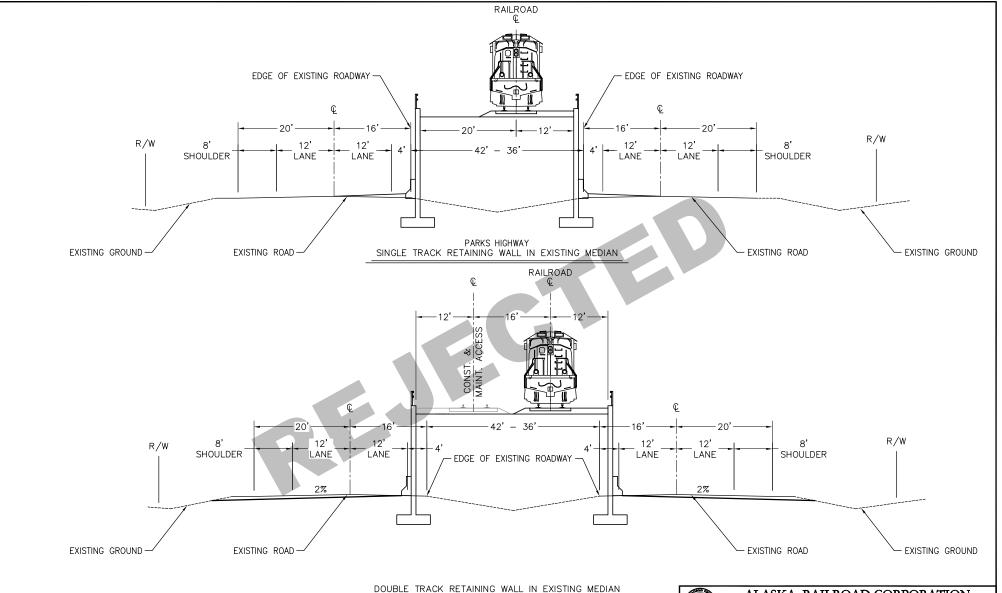
ALASKA RAILROAD CORPORATION OFFICE OF THE CHIEF ENGINEER

P.O.BOX 107500, ANCHORAGE, ALASKA 99510-7500 (907) 265-2456

FAIRBANKS - NORTH POLE REALIGNMENT PHASE III - TECHNICAL ANALYSIS

APPENDIX C-11 PARKS HIGHWAY ALTERNATE CONSIDERED BUT REJECTED SECTION

OUNSIDERED BOT RESECTED SECTION			
DESIGNED BY:		AFE NO.:	
DRAWN BY:	SCALE: AS NOTED	ACAD FILE: Frbks Sec-S1-S6.dwg	
DRAWN BI:		PAGE NO.	
CHECKED BY:	DATE: 01-26-2007	C11 or P2	
APPROVED BY:	D 01 20 2007	<u>CII</u> of <u>PZ</u>	



VIOLATES CURRENT HWY DESIGN CRITERIA.



ALASKA RAILROAD CORPORATION

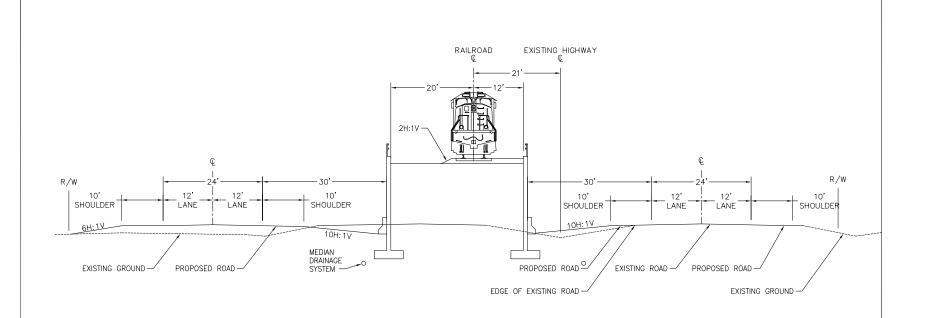
OFFICE OF THE CHIEF ENGINEER

P.O.BOX 107500, ANCHORAGE, ALASKA 99510-7500 (907) 265-2456

FAIRBANKS - NORTH POLE REALIGNMENT PHASE III - TECHNICAL ANALYSIS

APPENDIX C-12 RETAINING WALL CONSIDERED BUT REJECTED SECTIONS

CONSIDERED BOT RESECTED SECTIONS			
DESIGNED BY:		AFE NO.:	
	SCALE: AS NOTED	ACAD FILE: Frbks Sec-S1-S6.dwg	
DRAWN BY:		PAGE NO.	
CHECKED BY:	DATE: 01-26-2007	C12 or P2	
APPROVED BY:	1	 	



PARKS HIGHWAY
SINGLE TRACK RETAINING WALL



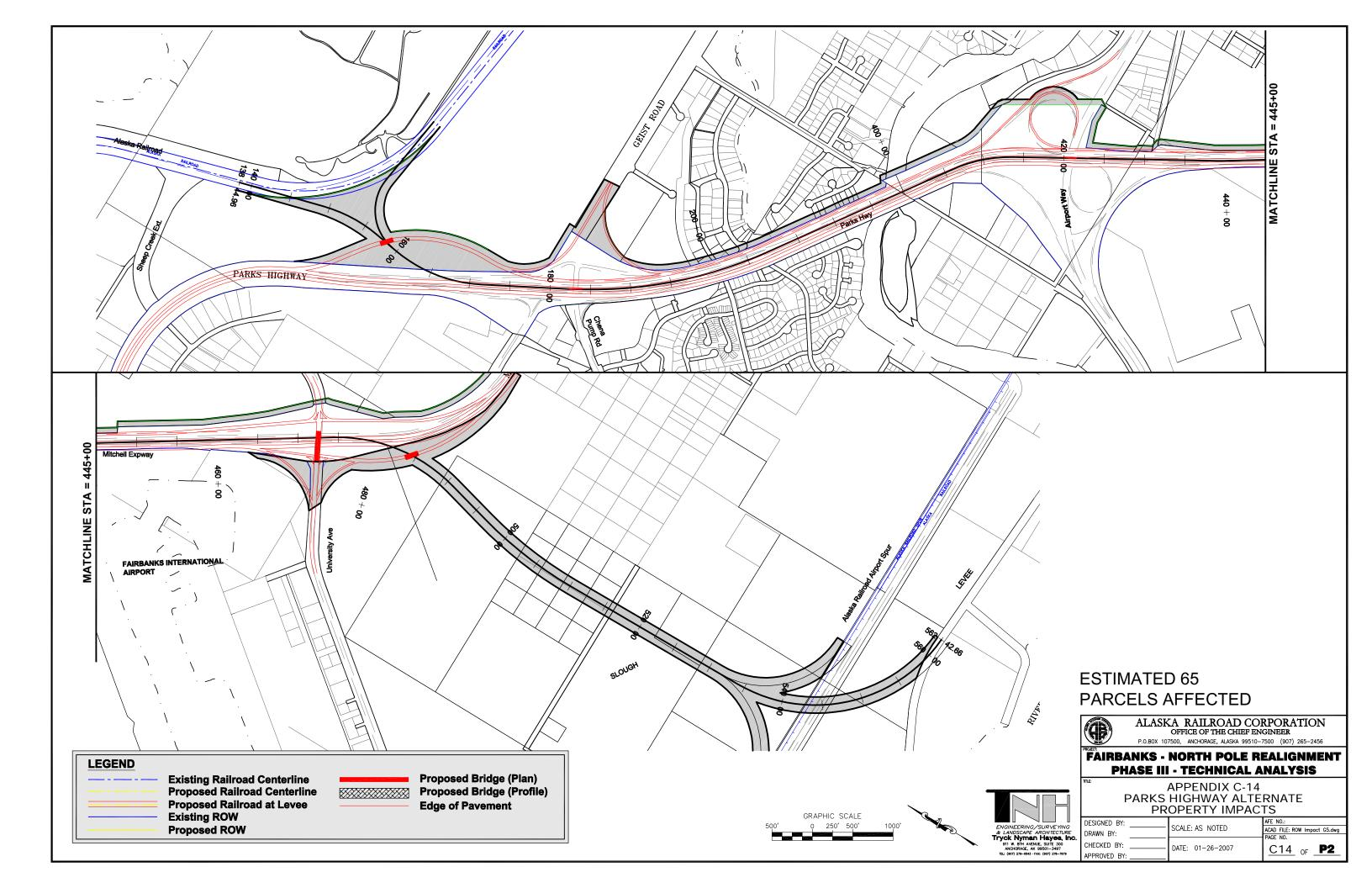


ALASKA RAILROAD CORPORATION
OFFICE OF THE CHIEF ENGINEER
P.O.BOX 107500, ANCHORAGE, ALASKA 99510-7500 (907) 265-2456

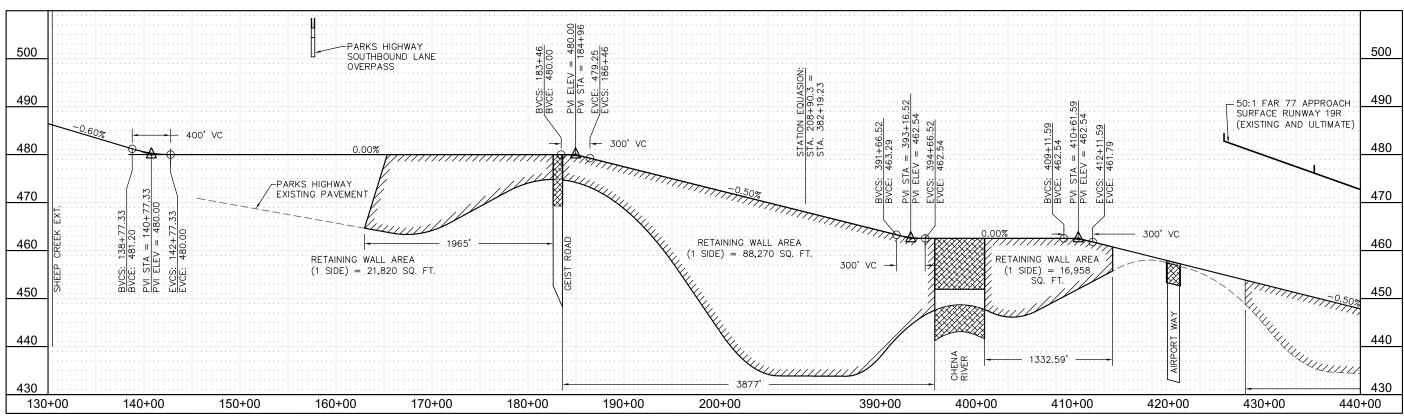
FAIRBANKS - NORTH POLE REALIGNMENT PHASE III - TECHNICAL ANALYSIS

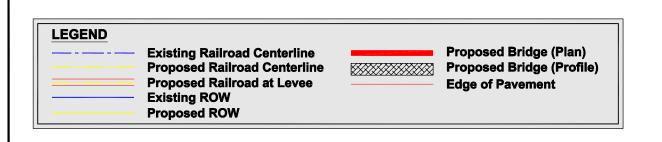
APPENDIX C-13 PARKS HIGHWAY ALTERNATE


DESIGNED BY:		AFE NO.:
DRAWN BY:	SCALE: AS NOTED	ACAD FILE: Frbks Sec-S1-S6.dwg
DRAWN DI:		PAGE NO.
CHECKED BY:	DATE: 01-26-2007	C13 _{OF} P2
APPROVED BY:		013 0 12











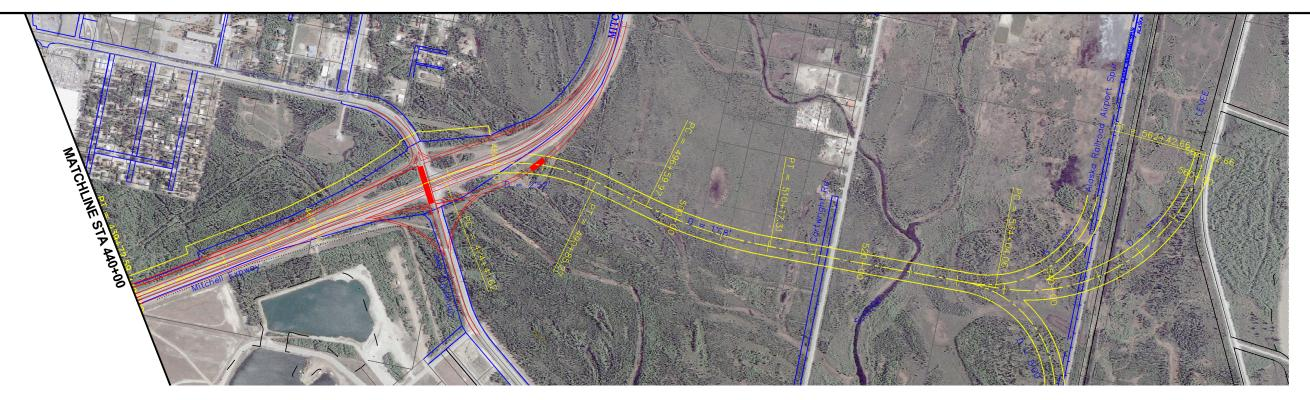


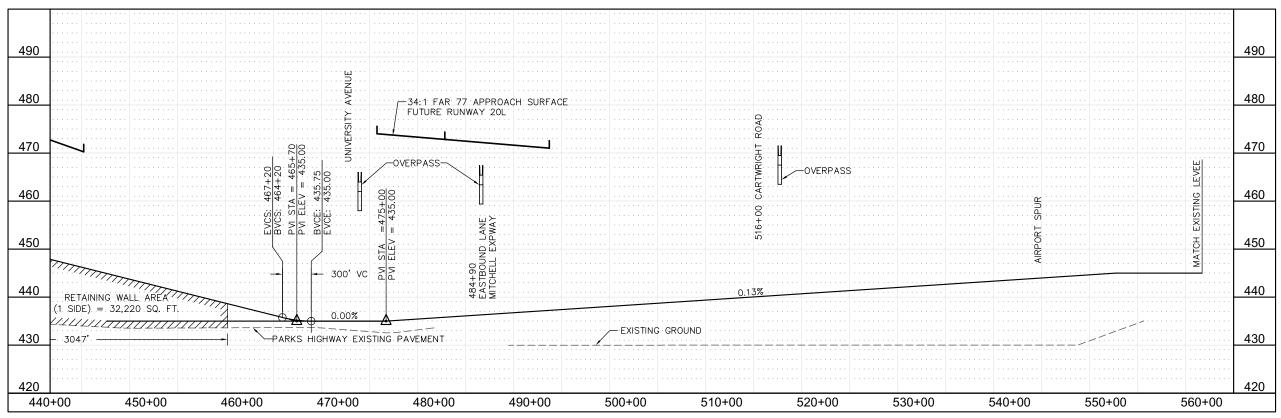
P.O.BOX 107500, ANCHORAGE, ALASKA 99510-7500 (907) 265-2456

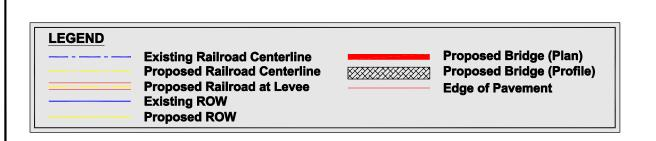
FAIRBANKS - NORTH POLE REALIGNMENT PHASE III - TECHNICAL ANALYSIS


APPENDIX C-15 PARKS HIGHWAY ALTERNATE PLAN & PROFILE

ESIGNED BY:		AFE NO.:
RAWN BY:	SCALE: AS NOTED	ACAD FILE: bypass-p&p P1-P2.dv
		PAGE NO.
HECKED BY:	DATE: 01-26-2007	C15 OF P2
PPROVED BY:	5/112. 01 20 2007	C13 of _F_









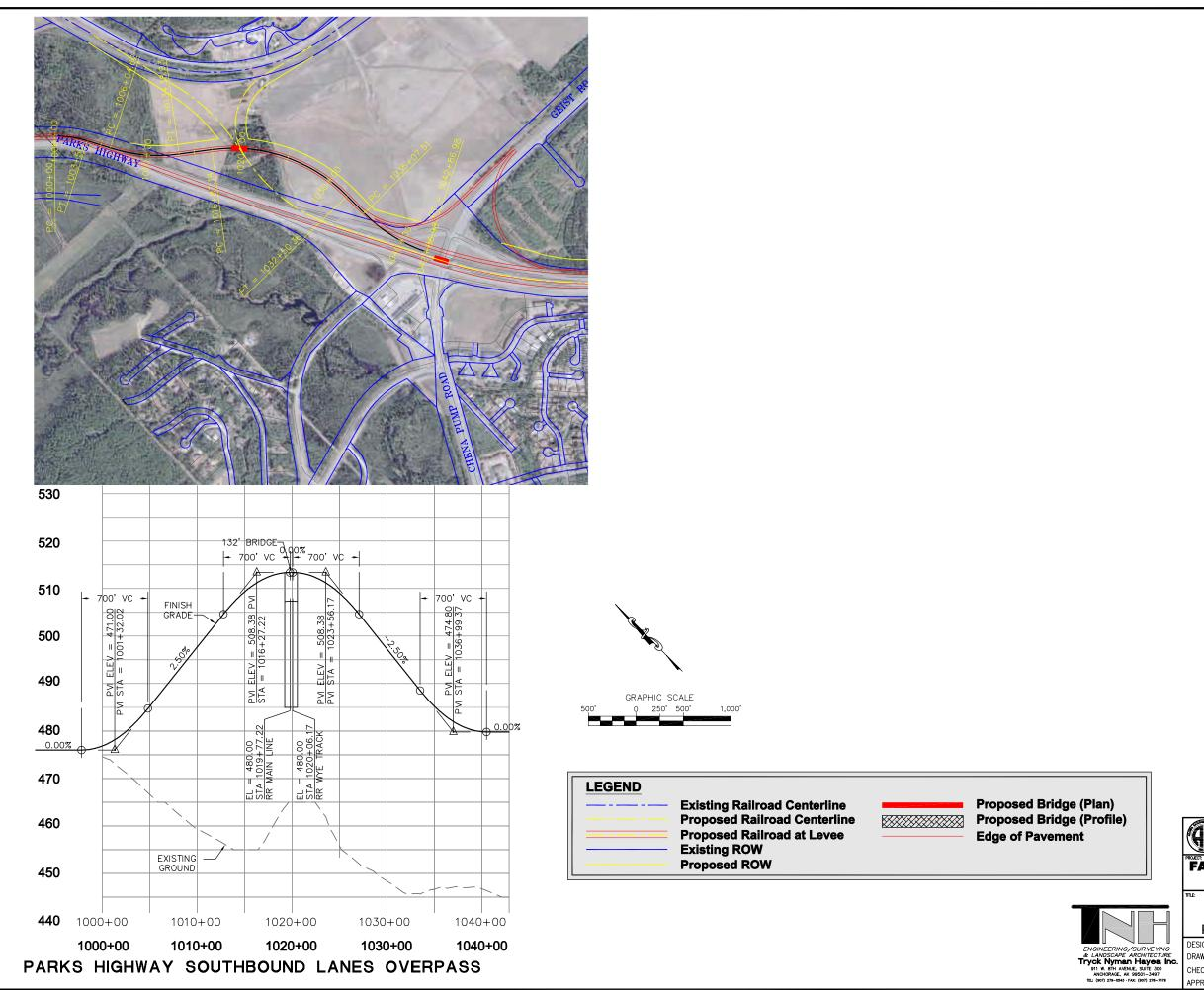


P.O.BOX 107500, ANCHORAGE, ALASKA 99510-7500 (907) 265-2456

FAIRBANKS - NORTH POLE REALIGNMENT PHASE III - TECHNICAL ANALYSIS

APPENDIX C-16 PARKS HIGHWAY ALTERNATE PLAN & PROFILE

ESIGNED BY:	CON E AC NOTED	AFE NO.:
DRAWN BY:		ACAD FILE: bypass-p&p P1-P2.dw
TRAWN DI:		PAGE NO.
CHECKED BY:		C16 OF P2
PPROVED BY:	5,112. 3. 23 2007	C16 OF P2





P.O.BOX 107500, ANCHORAGE, ALASKA 99510-7500 (907) 265-2456

FAIRBANKS - NORTH POLE REALIGNMENT PHASE III - TECHNICAL ANALYSIS

APPENDIX C-17
PARKS HIGHWAY ALTERNATE
PARKS HWY SOUTHBOUND OVERPASS

DESIGNED BY: SCALE: AS NOTED

DRAWN BY: ACAD FILE: Hiway Ovrps C17-C18.

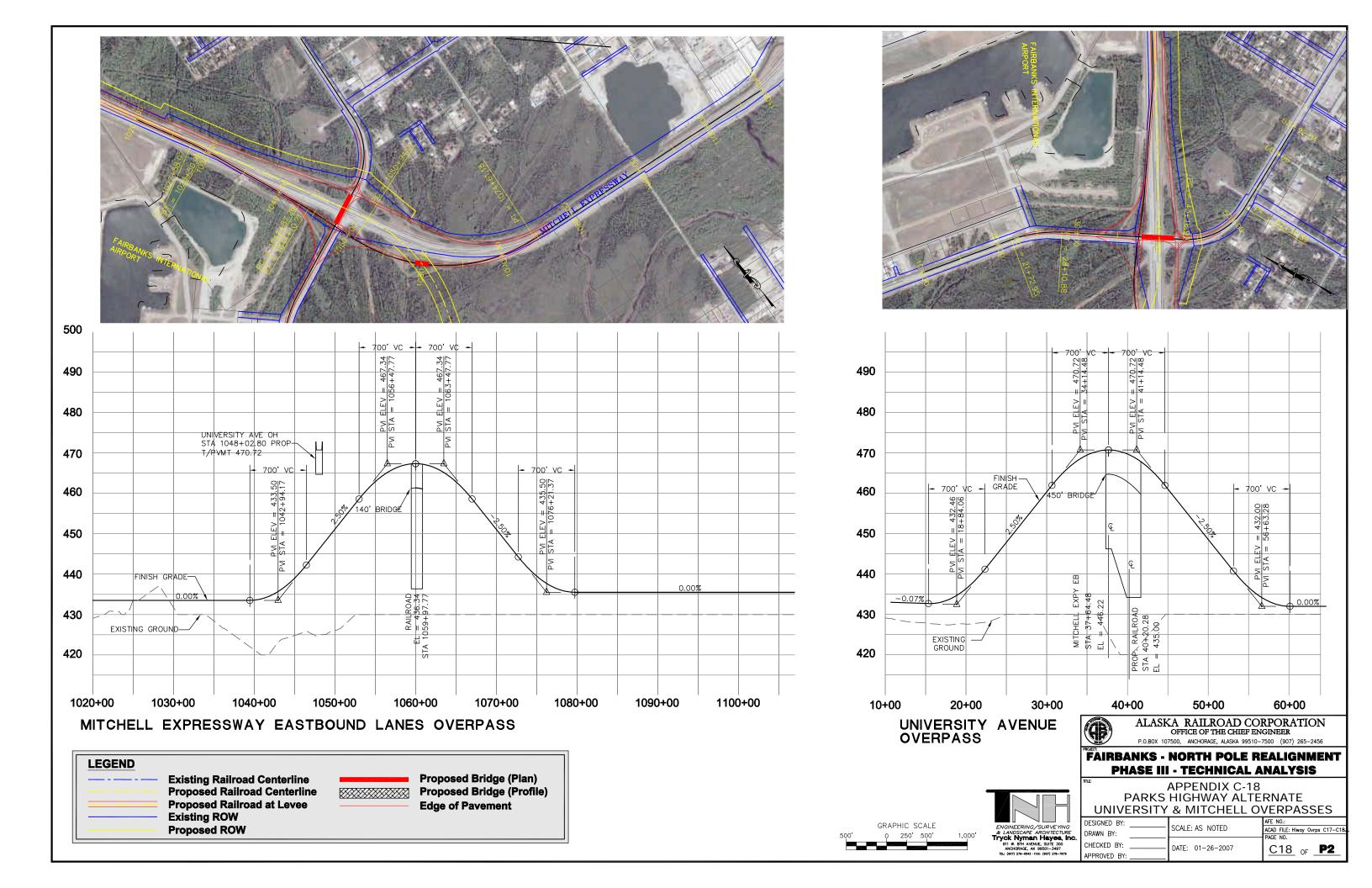
PAGE NO.

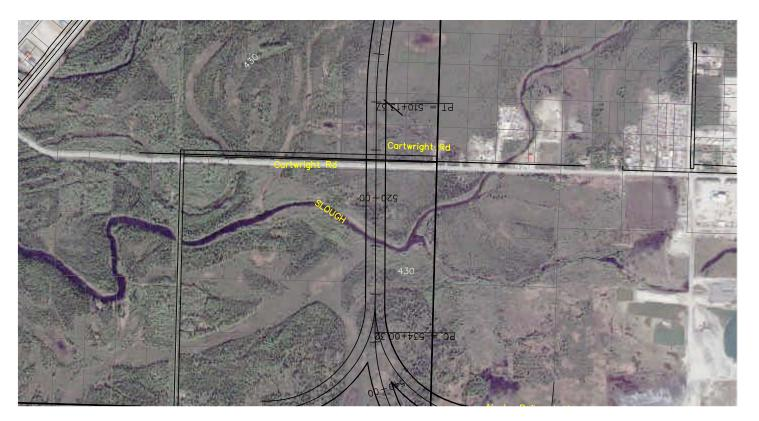
AFE NO.:

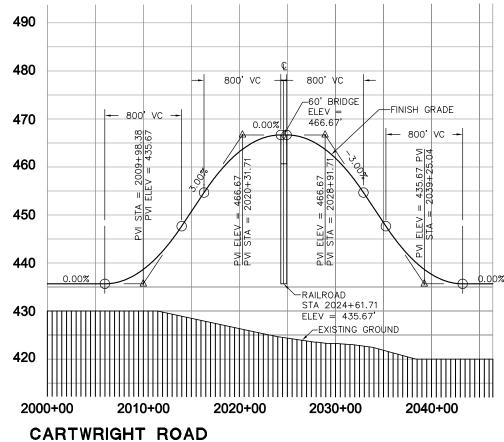
ACAD FILE: Hiway Ovrps C17-C18.

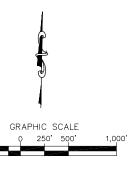
PAGE NO.

C17 OF P2









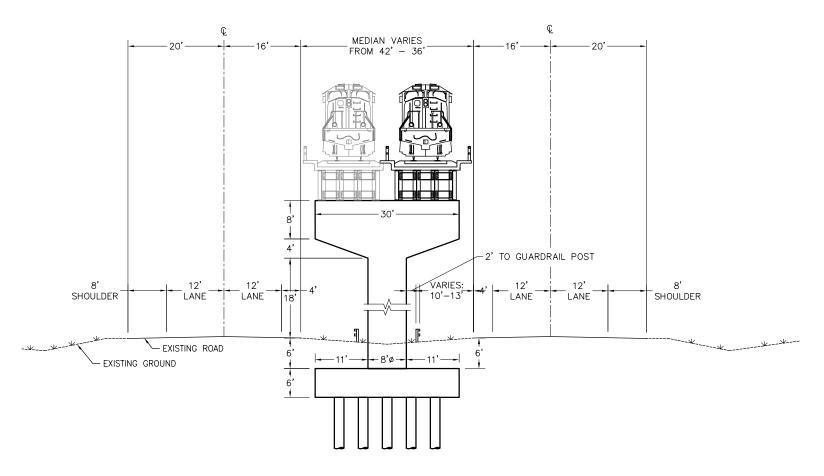


P.O.BOX 107500, ANCHORAGE, ALASKA 99510-7500 (907) 265-2456

FAIRBANKS - NORTH POLE REALIGNMENT PHASE III - TECHNICAL ANALYSIS

APPENDIX C-19 PARKS HIGHWAY ALTERNATE CARTWRIGHT ROAD OVERPASS

ONICH WRIGHT ROND OVERLINGS			_1(17,00	
U	DESIGNED BY:			AFE NO.:
IG IRE	DRAWN BY:		SCALE: AS NOTED	ACAD FILE: Cartwright ovrps P5.dw PAGE NO.
inc.	CHECKED BY:		DATE: 01-26-2007	C19 of P2
9	APPROVED BY:		52. 5. 25 2007	C17 OF _FE



EXISTING PARKS HIGHWAY WITH ELEVATED RAIL ON PIERS





ALASKA RAILROAD CORPORATION OFFICE OF THE CHIEF ENGINEER

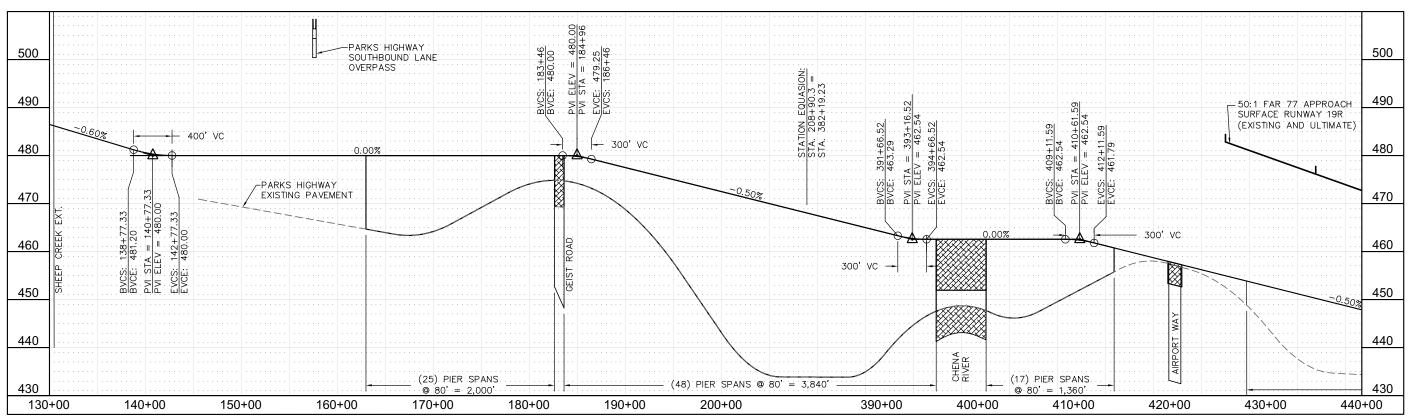
P.O.BOX 107500, ANCHORAGE, ALASKA 99510-7500 (907) 265-2456

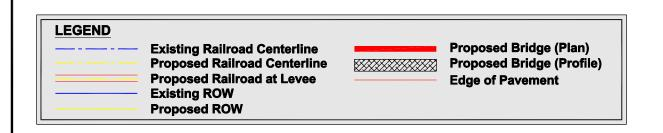
FAIRBANKS - NORTH POLE REALIGNMENT PHASE III - TECHNICAL ANALYSIS

APPENDIX C-20 HAMMERHEAD

DESIGNED BY: DRAWN BY:	SCALE: AS NOTED	AFE NO.: ACAD FILE: Parks with Rail Pier.dw
CHECKED BY:	DATE: 01-26-2007	C-20 OF P2









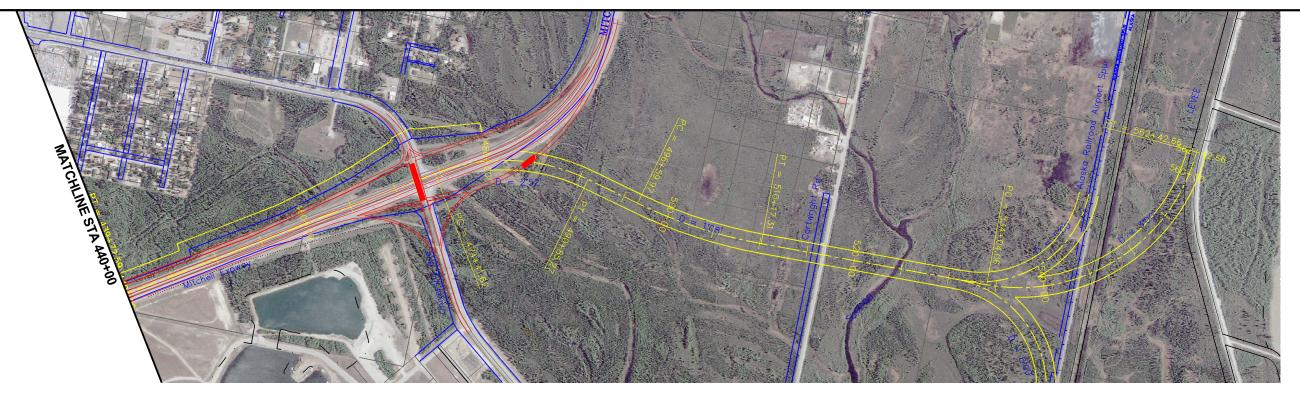


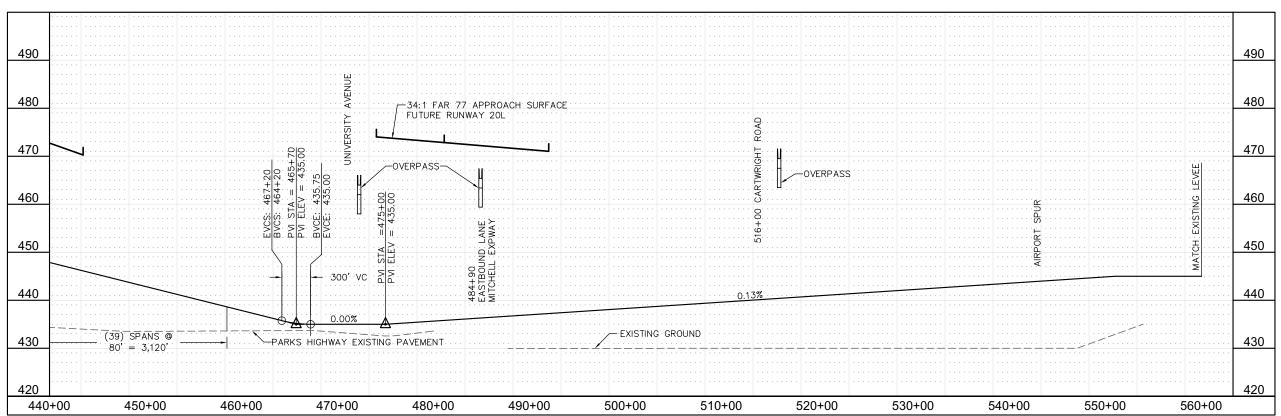
P.O.BOX 107500, ANCHORAGE, ALASKA 99510-7500 (907) 265-2456

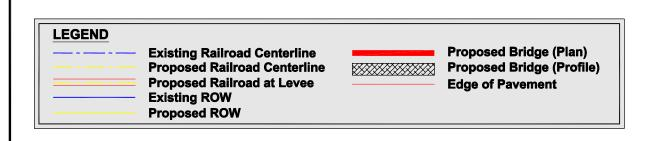
FAIRBANKS - NORTH POLE REALIGNMENT PHASE III - TECHNICAL ANALYSIS

APPENDIX C-21
PARKS HWY HAMMERHEAD ALTERNATE
PLAN & PROFILE

, &			
SIGNED BY:		AFE NO.:	
RAWN BY:	SCALE: AS NOTED	ACAD FILE: bypass-p&p P1-P2_R	
AWIN DI		PAGE NO.	
ECKED BY:	DATE: 01-26-2007	C-21 of P2	
PROVED BY:	DATE: 01 20 2007	<u>C-21</u> _{OF} P2	











P.O.BOX 107500, ANCHORAGE, ALASKA 99510-7500 (907) 265-2456

FAIRBANKS - NORTH POLE REALIGNMENT **PHASE III - TECHNICAL ANALYSIS**

APPENDIX C-22
PARKS HWY HAMMERHEAD ALTERNATE
PLAN & PROFILE

DESIGNED BY:	SCALE: AS NOTED	
DRAWN BY:	SCALE, AS NOTED	
CHECKED BY:	DATE: 01-26-2007	
APPROVED BY:		